

**ELEVATION VIEW** 

500 KVA OFFLOAD TRANSFORMER OVERALL DIMENSION

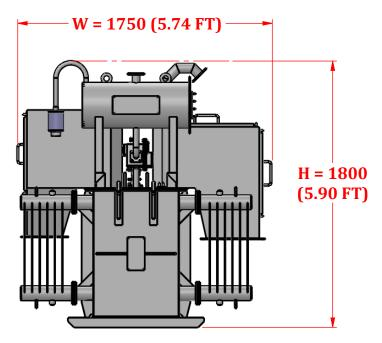
LENGTH WIDTH

HEIGHT

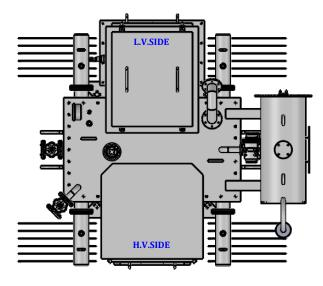
2050 (6.72 FT)

1750 (5.74 FT)

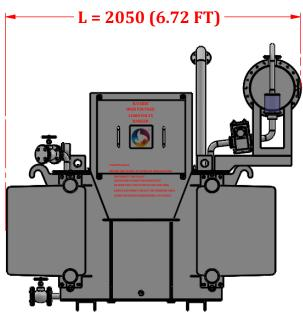
1800 (5.90 FT)



**R.H.SIDE VIEW** 



**TOP VIEW** 



**FRONT VIEW**